

BiomatikTel: (519) 489-7195, (800) 836-8089
Fax: (519) 231-0140, (877) 221-3515
Email: info@ biomatik.com https://www.biomatik.com

anti- G-CSF antibody

Product Information

CAF50129 Catalog No.:

Size: 100µg Form: liquid

Purification: Immunogen affinity purified

Purity: ≥95% as determined by SDS-PAGE

Host: Rabbit

Clonality: polyclonal

Clone ID: None IsoType: IgG

PBS with 0.02% sodium azide and 50% glycerol pH 7.3, -20°C for 12 Storage:

months (Avoid repeated freeze / thaw cycles.)

Immunogen information

colony stimulating factor 3(granulocyte) Immunogen:

C17orf33, CSF3, Filgrastim, G CSF, GCSF, G-CSF, Lenograstim, Synonyms:

Pluripoietin

Observed MW: 22 kDa Uniprot ID: P09919

Application

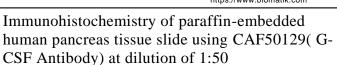
Reactivity: Human, Mouse, Rat ELISA, IF, IHC, WB Tested Application:

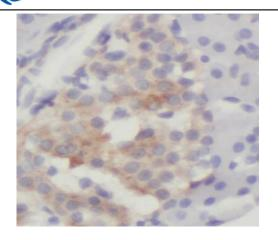
Recommended dilution: WB: 1:500-1:2000; IHC: 1:20-1:200; IF: 1:10-1:100

Image:

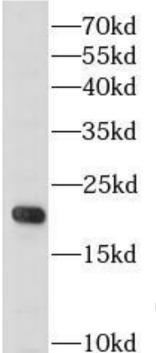


Biomatik
Tel: (519) 489-7195, (800) 836-8089
Fax: (519) 231-0140, (877) 221-3515
Email: info@ biomatik.com
https://www.biomatik.com





Transfected HEK-293 cells were subjected to SDS PAGE followed by western blot with CAF50129(G-CSF Antibody) at dilution of



1:1000