

BiomatikTel: (519) 489-7195, (800) 836-8089
Fax: (519) 231-0140, (877) 221-3515
Email: info@ biomatik.com https://www.biomatik.com

anti- MAGEA4 antibody

Product Information

CAF50211 Catalog No.:

Size: 100µg Form: liquid

Purification: Immunogen affinity purified

Purity: ≥95% as determined by SDS-PAGE

Host: Rabbit

Clonality: polyclonal

Clone ID: None IsoType: IgG

PBS with 0.02% sodium azide and 50% glycerol pH 7.3, -20°C for 12 Storage:

months (Avoid repeated freeze / thaw cycles.)

Background

Not known, though may play a role in embryonal development and tumor transformation or aspects of tumor progression.

Immunogen information

melanoma antigen family A, 4 Immunogen:

Synonyms: MAGE4 Observed MW: 34 kDa Uniprot ID: P43358

Application

Reactivity: Human


Tested Application: ELISA, WB, IHC

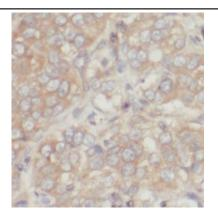
Recommended dilution: WB: 1:500-1:2000; IHC: 1:20-1:200

Image:

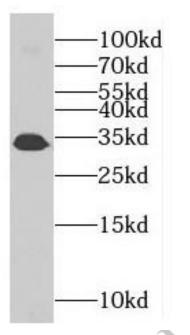


Biomatik Tel: (519) 489-7195, (800) 836-8089 Fax: (519) 231-0140, (877) 221-3515 Email: info@ biomatik.com https://www.biomatik.com





Immunohistochemistry of paraffin-embedded human breast cancer using CAF50211(MAGEA4 antibody) at dilution of 1:50



Transfected HEK-293 cells were subjected to SDS PAGE followed by western blot with CAF50211(MAGEA4 Antibody) at dilution of 1:500