

BiomatikTel: (519) 489-7195, (800) 836-8089
Fax: (519) 231-0140, (877) 221-3515
Email: info@ biomatik.com https://www.biomatik.com

anti-PSD95-Specific,DLG4 antibody

Product Information

CAF50279 Catalog No.:

Size: 100µg Form: liquid

Immunogen affinity purified Purification:

Purity: ≥95% as determined by SDS-PAGE

Host: Rabbit

Clonality: polyclonal

Clone ID: None IsoType: IgG

PBS with 0.02% sodium azide and 50% glycerol pH 7.3, -20°C for 12 Storage:

months (Avoid repeated freeze / thaw cycles.)

Background

None

Immunogen information

Immunogen: discs, large homolog 4(Drosophila)

Synonyms: Disks large homolog 4, DLG4, PSD 95, PSD95, SAP 90, SAP90,

Synapse associated protein 90

90 kDa Observed MW: P78352 Uniprot ID:

Application


Reactivity: Human, Mouse, Rat **Tested Application:** ELISA, IHC, WB, IF

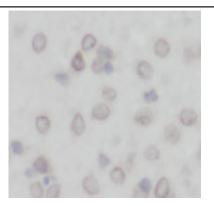
Recommended dilution: WB: 1:500-1:3000; IP: 1:200-1:1000; IHC: 1:10-1:100


Image:



Biomatik Tel: (519) 489-7195, (800) 836-8089 Fax: (519) 231-0140, (877) 221-3515 Email: info@ biomatik.com https://www.biomatik.com







mouse brain tissue were subjected to SDS PAGE followed by western blot with CAF50279(PSD95 Antibody) at dilution of 1:1000