

BiomatikTel: (519) 489-7195, (800) 836-8089
Fax: (519) 231-0140, (877) 221-3515
Email: info@ biomatik.com https://www.biomatik.com

anti- TMX3 antibody

Product Information

Catalog No.: CAF50356

Size: 100µg Form: liquid

Purification: Immunogen affinity purified

Purity: ≥95% as determined by SDS-PAGE

Host: Rabbit

Clonality: polyclonal

Clone ID: None IsoType: IgG

PBS with 0.02% sodium azide and 50% glycerol pH 7.3, -20°C for 12 Storage:

months (Avoid repeated freeze / thaw cycles.)

Background

Probable disulfide isomerase, which participates in the folding of proteins containing disulfide bonds. May act as a dithiol oxidase.

Immunogen information

thioredoxin-related transmembrane protein 3 Immunogen:

KIAA1830, PDIA13, TMX3, TXNDC10 Synonyms:

Observed MW: 65 kDa Uniprot ID: Q96JJ7

Application

Reactivity: Human, Mouse

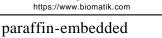
ELISA, WB, IHC **Tested Application:**

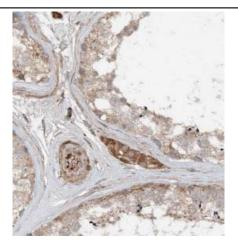
Recommended dilution: WB: 1:200-1:1000; IHC: 1:20-1:200

Image:




Biomatik Tel: (519) 489-7195, (800) 836-8089 Fax: (519) 231-0140, (877) 221-3515 Email: info@ biomatik.com https://www.biomatik.com





Immunohistochemistry of paraffin-embedded human testis tissue slide using CAF50356(TMX3 Antibody) at dilution of 1:50



mouse brain tissue were subjected to SDS PAGE followed by western blot with CAF50356(TMX3 Antibody) at dilution of 1:300